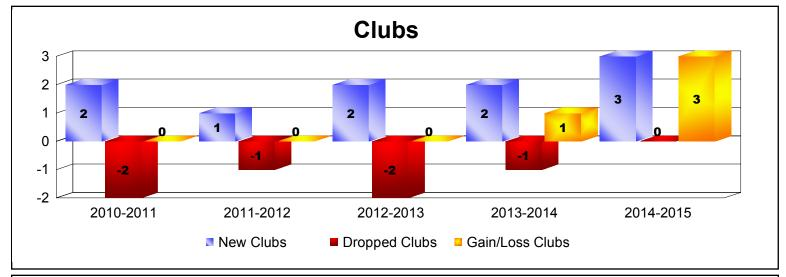
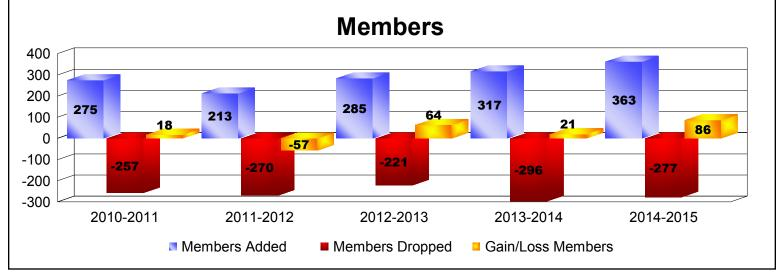
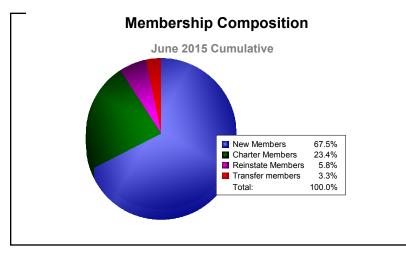
District 2 A2

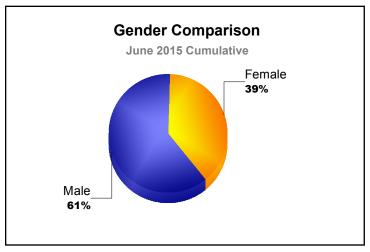
As of June 2015 Cumulative

Year	New Clubs	Dropped Clubs	Gain/ Loss Clubs	New Members	Charter Members	Reinstate Members	Transfer Members	Total Member Added	Total Members Dropped	Gain/ Loss Members
2010-2011	2	-2	0	215	44	11	5	275	-257	18
2011-2012	1	-1	0	142	54	6	11	213	-270	-57
2012-2013	2	-2	0	201	51	25	8	285	-221	64
2013-2014	2	-1	1	225	65	16	11	317	-296	21
2014-2015	3	0	3	245	85	21	12	363	-277	86
Average	2	-1	1	206	60	16	9	291	-264	26









MBR0065 Page 1 of 1 7/23/2015 9:07:12AM